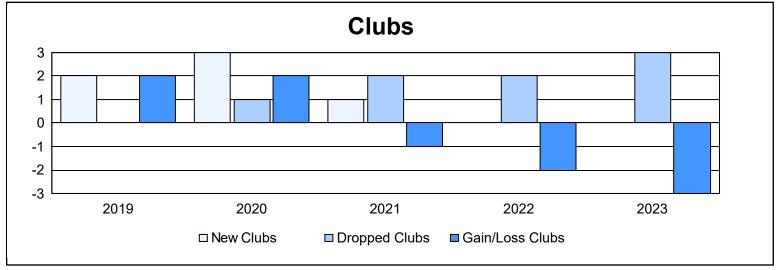
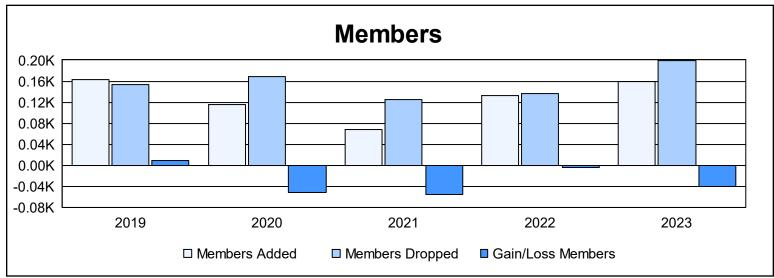
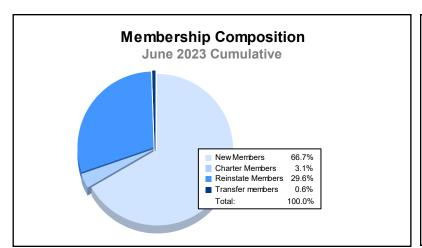
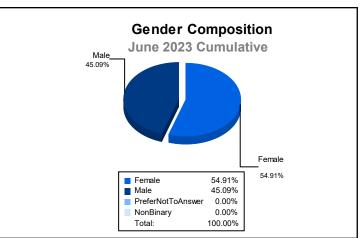
District 51 E As of June 2023 Cumulative

Year	New Clubs	Dropped Clubs	Gain/ Loss Clubs	New Members	Charter Members	Reinstate Members	Transfer Members	Total Member Added	Total Members Dropped	Gain/ Loss Members
2018-2019	2	0	2	94	43	21	4	162	153	9
2019-2020	3	1	2	76	35	2	3	116	168	-52
2020-2021	1	2	-1	54	9	4	1	68	124	-56
2021-2022	0	2	-2	112	3	17	1	133	137	-4
2022-2023	0	3	-3	106	5	47	1	159	199	-40
Average	1	2	0	88	19	18	2	128	156	-29









MBR0065 Page 2 of 2 5/10/2024 0:27:28PM